





## THE TRANSFORMATIVE POWER

OF

## Front Cover

**BATH:** The Clement Bath in Soft Pink with Matt White Inner

**BRASSWARE:** The Calix Bath Shower Mixer in Brushed Brass

## Left

**BASIN:** The Maia Round Basin in Soft Pink

**PANEL:** The Zera Panel in a Stone Texture in Soft Pink

**BRASSWARE:** The Calix Basin 3H Wall Mounted Tap Set in Brushed Brass

**FURNITURE:** The Ellery Washbasin Push Open Unit in Indigo Blue & The Anara Solid Surface Countertop

**ACCESSORIES:** The Mio Round Wall Mounted Soap Dispenser

**COLOUR** 

A true evolution of the

The collection creates an interesting interplay between the transformative power of colour - in both design and wellbeing - and the craftsmanship and sophistication of Clearwater Interiors' luxury baths, brassware and furniture.

**SHOWER:** The Dara Shower Head Round with Round Wall Arm

The Kano 3 Outlet 4 Handle in Brushed Brass

The Lita Round Shower Handset with Shower Hose in Brushed Brass

Wall Outlet with Handset Holder Round Backplate in Brushed Brass


The Struen Waterfall in Brushed Brass

**ENCLOSURE:** The Zera Panel in a Stone Texture in Soft Pink

The Bardo 10mm Bracket Shower Glass Panel with The Bardo Glass Wall Bracket in Brushed Brass

The Evora Shower Tray in a Stone Texture in Matt White





The collection is part inspired by the English Eccentric trend initially seen emerging through haute-couture fashion. From the opulent elegance of printed tartan seen in Vivienne Westwood's AW24 collection to the return of boho showcased across the likes of Chloé and Isabel Marant.

"Eccentric to me means mixing styles, patterns, in influences and periods. The Clearwater Interiors' new colourways mix contemporary style with the traditional, but in a timeless way that really sings."

Marianne Cotterill, Interior Stylist

**BASIN:** The Maia Round Basin in Soft Pink

**PANEL:** The Zera Panel in a Stone Texture in Soft Pink

BRASSWARE: The Calix Basin 3H Wall Mounted Tap Set in Brushed Brass

**FURNITURE:** The Ellery Washbasin Push Open Unit in Indigo Blue & The Anara Solid Surface Countertop

ACCESSORIES: The Mio Round Wall Mounted Soap Dispenser



**BATH:** The Clement Bath in Soft Pink with Matt White Inner

**BASIN:** The Maia Round Basin in Soft Pink

**BRASSWARE:** The Calix Bath Shower Mixer in Brushed Brass

The Calix Basin 3H Wall Mounted
Tap Set in Brushed Brass

**PANEL:** The Zera Panel in a Stone Texture in Soft Pink

FURNITURE: The Ellery Washbasin Push Open Unit in Indigo Blue & The Anara Solid Surface Countertop

ACCESSORIES: The Mio Round Wall Mounted Soap Dispenser

The Mio Round Wall Mounted Robe Hook

80



**BATH:** The Clement Bath in Soft Pink with Matt White Inner

BASIN: The Maia Round Basin in Soft Pink

**BRASSWARE:** The Calix Bath Shower Mixer in Brushed Brass


The Calix Basin 3H Wall Mounted
Tap Set in Brushed Brass


**PANEL:** The Zera Panel in a Stone Texture in Soft Pink

FURNITURE: The Ellery Washbasin Push Open Unit in Indigo Blue & The Anara Solid Surface Countertop

ACCESSORIES: The Mio Round Wall Mounted Soap Dispenser

10







The injection of colour through the AW24 collection encourages eccentric exploration to create spaces that are curated, bespoke and a treat to the senses. "The collection marks a crucial step in our ultimate goal to be a distinctive bathroom brand; delivering what interior designers, architects and homeowners are coveting in their bathroom projects and spaces."

Andy Oakman, Head of Clearwater Interiors & Lead Design Consultant



**SHOWER:** The Dara Shower Head Round with Round Wall Arm

The Kano 3 Outlet 4 Handle in Brushed Brass

The Lita Round Shower Handset with Shower Hose in Brushed Brass

Wall Outlet with Handset Holder Round Backplate in Brushed Brass

The Struen Waterfall in Brushed Brass

**ENCLOSURE**: The Zera Panel in a Stone Texture in Soft Pink

The Bardo 10mm Bracket Shower Glass Panel with The Bardo Glass Wall Brace in Brushed Brass

The Evora Shower Tray in a Stone Texture in Matt White

ACCESSORIES: The Mio Round Wall Mounted Soap Dispenser

Working with ClimatePartner, we are on a journey to lower our carbon footprint; creating environmentally conscious, yet elevated bathroom experiences. We measure our emissions and will transparently adapt and evolve our processes to effectively decrease our impact on the planet.

Every product within the Clearwater Interiors collection has been awarded the ClimatePartner Certified label, giving transparent and clear verification on how we measure, reduce, and contribute at a product level. Each product has a label like the one below, which you can scan to see our current actions and future commitments.

This lookbook is printed on paper made from 100% post-consumer recycled waste.









